P-Series, Lightweight Hand Pumps

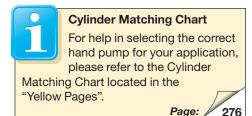


▼ Pumps shown, from top to bottom: P-802, P-842, P-202, P-142



- · Lightweight and compact design
- Durable glass-filled nylon reservoir and nylon encapsulated aluminum pump base for maximum corrosion resistance
- Two-speed operation on most models reduces handle strokes by as much as 78% over single speed pumps
- Lower handle effort to minimize operator fatigue
- Integral 4-way valve on P-842 for operation of double-acting cylinders
- Handle lock and lightweight construction for easy carrying
- Large oil capacities to power a wide range of cylinders or tools
- Non-conductive fiberglass handle for operator safety
- Internal pressure relief valve for overload protection

Exclusively from Enerpac



Speed Chart

To determine how a specific pump will operate your cylinder, see the Pump/Cylinder Speed Chart in the "Yellow Pages".

Page: 283



Tank Kits

When a return-to-tank port is required, the Tank Kits provide a 7/16-20 port at the rear of the reservoir.

	Fits P-141, P-142
PC-25	Fits P-202, P-391, P-392



LX-101 Hand Pump Oil

A medium viscosity oil specially formulated for hand pumps. Performs well in low temperatures and requires less pumping effort than

standard Enerpac HF blue oil.

Page: 136

▼ P-392 in action with RC-256 cylinders.

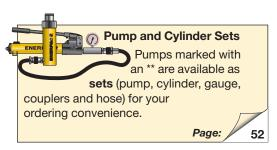


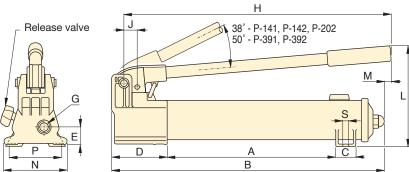
Pump Type	Usable Oil Capacity	Model Number		Pressure Rating*		acement troke	Max. Handle Effort	
	(in³)		1st stage	2 nd stage	1st stage	2 nd stage	(lbs)	
Single	20	P-141	N/A	10,000	N/A	.055	72	
speed	55	P-391	N/A	10,000	N/A	.151	85	
	20	P-142**	200	10,000	.221	.055	78	
_	55	P-202	200	10,000	.221	.055	63	
Two speed	55	P-392**	200	10,000	.687	.151	93	
эрсси	155	P-802	400	10,000	2.40	.151	95	
	155	P-842***	400	10,000	2.40	.151	95	

Contact Enerpac for applications where operating pressure is less than 10% of pressure rating.
 Available as set, see note on top of next page.

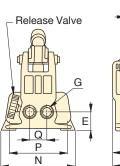
^{***} For use with double-acting cylinders.

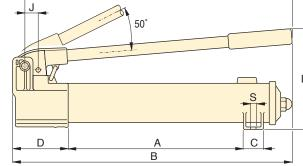
Lightweight Hand Pumps



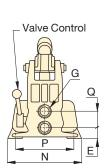


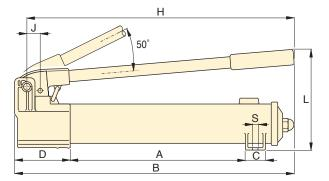
P-141, P-142, P-202, P-391, P-392





Η





P-842

P-802

P Series



Reservoir Capacity:

20-155 in³

Flow at Rated Pressure:

.055-.15 in³/stroke

Maximum Operating Pressure:

10,000 psi



Hoses

Enerpac offers a complete line of high-quality hydraulic hoses. To ensure the integrity of your system, specify only

genuine Enerpac hydraulic hoses.

Page:

132



GA45GC Gauge Adaptor

Protect yourself from system overloading by simply ordering one part number for a pre-assembled gauge,

adaptor block and coupler.

Page: 14



Aluminum Reservoir

For applications where composite reservoirs may not be suitable, the **P-392AL** utilizes an extruded aluminum

reservoir. Also included is a second handle for two-hand use. Contact Enerpac for details.

Piston	Dimensions (in)											Weight	Model			
Stroke																Number
(in)	Α	В	С	D	Е	G	Н	J	L	M	N	Р	Q	S	(lbs)	
.50	7.31	13.25	1.13	3.37	1.13	1/4"-18 NPTF	12.56	.75	5.63	_	3.75	3.25	-	.28	4.5	P-141
1.00	13.56	21.00	1.44	3.93	1.31	3/8"-18 NPTF	20.56	1.19	7.00	.63	4.75	-	_	_	9.0	P-391
.50	7.31	13.25	1.13	3.37	1.13	1/4"-18 NPTF	12.56	.75	5.63	_	3.75	3.25	-	.28	5.3	P-142**
.50	13.56	20.06	1.44	3.37	1.13	1/4"-18 NPTF	15.75	.75	5.69	.63	3.75	-	-	_	7.5	P-202
1.00	13.56	21.00	1.44	3.93	1.31	3/8"-18 NPTF	20.56	1.19	7.00	.63	ı	-	-	_	9.0	P-392**
1.00	13.30	21.75	1.78	5.25	1.39	%"-18 NPTF	20.75	2.19	9.00	_	7.12	6.02	1.40	.41	18.0	P-802
1.00	13.30	21.75	1.78	5.25	.81	3⁄8"-18 NPTF	20.75	2.19	9.00	_	7.12	6.02	1.44	.41	22.0	P-842***

P-Series, ULTIMA Steel Hand Pumps



▼ Shown from left to right: **P-77**, **P-80**, **P-84**, **P-801**, **P-39**



- Reduced handle effort and ergonomic grip for less operator fatigue
- Two-speed operation for fast and easy operation (except P-39)
- Vent free reservoir eliminates spills
- Quick grip handle allows for easy transport
- Integral reservoir over-pressurization protection
- All steel construction, chrome plated plunger and wiper system for durable, long lasting performance
- 4-way valving on the P84 and P-464 for operation of double-acting cylinders

The Solution for Tough Jobs



Two Speed Pumps

Recommended for applications where cylinder plunger must advance rapidly to contact

load, and applications where greater oil capacities are required, such as multiple cylinder hook-ups.



Foot Pump Conversion Kits

Convert your **P39**, **P77**, **P80**, or **P801** to foot power with the **PC-11** Kit.

Includes instructions for easy conversion.



GA45GC Gauge Adaptor

Protect yourself from system overloading by simply ordering one part number for a pre-assembled gauge,

adaptor block and coupler.

Page: 14

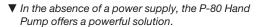


4-Way Control Valve

P-84 and P-464 feature a manual 4-way control valve, designed for use with one double-acting or two single-

acting cylinders. For system set-up information:

Page: 278

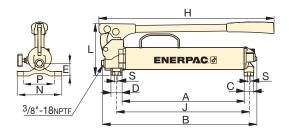




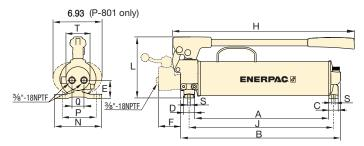
Pump Type	Usable Oil Capacity	Model Number		(psi) 1st stage 2nd stage		acement Stroke	Max. Handle Effort	
	(in³)		1st stage	2 nd stage	1st stage	2 nd stage	(lbs)	
Single	41	P-39	N/C	10,000	N/C	.15	85	
	41	P-77	500	10,000	1.00	.15	88	
_	134	P-80**	500	10,000	1.00	.15	77	
Two- speed	250	P-801	500	10,000	1.00	.15	77	
эрсси	134	P-84***	500	10,000	1.00	.15	77	
	453	P-462	200	10,000	7.69	.29	110	
	453	P-464***	200	10,000	7.69	.29	110	

- * Contact Enerpac for applications where operating pressure is less than 10% of pressure rating.
- ** Available as a set, see note on next page.

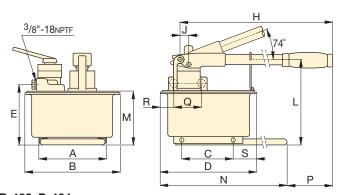
Steel Hand Pumps



P-39, P-77



P-80, P-801, P-84



P-462, P-464

P Series



Reservoir Capacity:

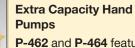
47-453 in³

Flow at Rated Pressure:

.15 - .29 in³/stroke

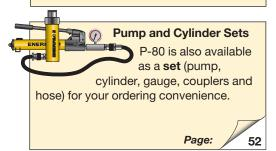
Maximum Operating Pressure:

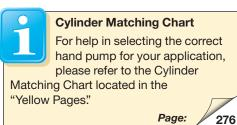
10,000 psi



P-462 and **P-464** feature extra-large reservoirs and a high first-stage flow rate.

These pumps are ideally suited for powering high-capacity cylinders.





Piston Stroke											Weight	Model Number						
001.0																		
(in)	А	В	С	D	Е	F	Н	J	L	М	N	Р	Q	R	S	Т	(lbs)	
1.00	15.09	18.91	1.18	1.38	1.48	_	21.63	16.37	6.39	-	5.51	4.37	-	-	0.33	-	13.6	P-39
1.00	15.39	19.19	1.18	1.38	1.86	_	21.63	16.67	6.39	-	5.51	4.37	-	-	0.33	-	15.6	P-77
1.00	16.83	20.12	1.18	1.38	2.17	_	23.50	18.11	7.65	-	5.91	4.76	1.65	-	0.33	2.93	23.6	P-80**
1.00	16.83	20.12	1.18	1.38	2.17	_	23.50	18.11	7.65	-	5.91	4.76	1.65	-	0.33	2.93	31.0	P-801
1.00	16.83	20.06	1.18	1.38	2.30	2.77	22.78	18.11	7.65	-	5.91	4.76	1.50	_	0.33	2.93	26.0	P-84***
1.50	8.25	12.13	6.42	12.63	7.68	-	26.44	.98	10.63	6.89	25.6	3.63	-	-	3.13	-	61.0	P-462
1.50	8.35	12.13	6.42	12.63	7.68	-	26.44	.98	10.63	6.89	25.6	3.63	3.50	2.68	3.13	-	61.0	P-464***

P-Series, Low Pressure Hand Pumps




▼ Shown from left to right: P-25, P-51, P-18



When Less Than 10,000 psi is All You Need

- P-25 and P-50 pump oil in both forward and reverse handle movement improving overall efficiency, ideal when mounting space is restricted
- External load-release valve
- Internal pressure-relief valve for overload protection
- P-51 can be operated in horizontal and vertical position with pump head and oil outlet facing downwards





GA45GC Gauge Adaptor

Protect yourself from system overloading by simply ordering one part number for a pre-assembled gauge,

adaptor block and coupler.

Page: 14

▼ P-18 hand pump used for locking the rotating table for marble polishing.



Pump Type	Usable Oil Capacity	Model Number	Pressure Rating	Oil Displace- ment per Stroke	Max. Handle Effort
	(in³)		(psi)	(in³)	(lbs)
	18	P-18	2,850	0.16	34
Single-	200	P-25	2,500	0.58	60
speed	200	P-50	5,000	0.29	60
	50	P-51	3,000	0.25	61

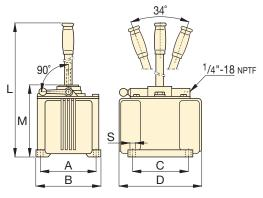
74 www.enerpac.com

Low Pressure Hand Pumps

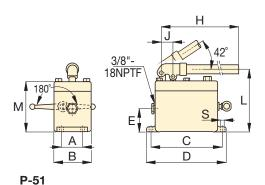
ENERPAC S C

P-18

3/8"-18NPTF



P-25, P-50



P-51 hand pumps used with RC-series cylinders to keep wooden layers under pressure during lamination of plates.

P Series



Reservoir Capacity:

18-200 in³

Flow at Rated Pressure:

.16-.58 in³/stroke

Maximum Operating Pressure:

2,500-5,000 psi



Hoses

Enerpac offers a complete line of high-quality hydraulic hoses. To ensure the integrity of your system, specify only genuine Enerpac hydraulic hoses.

Page:

132



Piston Stroke		Dimensions (in)												Model Number
(in)	Α	В	С	D	Е	Н	J	L	М	N	Р	S	(lbs)	
1.00	8.70	12.44	1.18	1.38	1.48	15.17	9.98	6.39	-	5.51	4.37	.33	11	P-18
1.50	6.00	6.82	6.00	9.43	_	-	-	26.94	7.88	-	_	.40	36	P-25
1.50	6.00	6.82	6.00	9.43	_	_	-	26.94	7.88	_	_	.40	37	P-50
1.00	2.06	3.63	7.12	7.88	2.25	24.00	1.16	6.31	5.06	1	-	.34	12	P-51

Lightweight Hydraulic Foot Pump



▼ Shown: P-392FP



- Robust, durable and compact
 - Steel frame for maximum stability
 - Steel pumping handle
 - Aluminum reservoir
- Foot pedal lock and lightweight construction for portability
- Two-speed operation reduces foot pedal strokes
- Large foot-pad release valve for controlling load descent
- Internal pressure relief valve for overload protection

P Series

Reservoir Capacity:


38 in³

Flow at Rated Pressure:

.151 in³/stroke

Maximum Operating Pressure:

10,000 psi





Hoses

Enerpac offers a complete line of high-quality hydraulic hoses. To ensure the integrity of your system, specify only

genuine Enerpac hydraulic hoses.

24.1

Page: 132

▼ P-392FP offers the advantage of handsfree operation to handle and control the tool or cylinder.



7.8	
20	
Release valve	i
3/8"-18NPTF	!

Usable Oil Capacity	Model Number	Rat	sure ting si)	per S	lacement Stroke n³)	Max. Handle Effort	Piston Stroke	Weight
(in³)		1st stage	2nd stage	1st stage	2nd stage	(lbs)	(in)	(lbs)
30	P-392FP *	200	10,000	.687	.151	125	1	16

^{*} Available as set, see note on this page.

Extreme Environment Products



▼ Shown from left to right: P-142ALSS, P-392ALSS, V-152NV, V-66NV, RC256NV, RC-106NV, RC-53NV



- Corrosion resistant, nickel-plated valves and cylinders
- Stainless steel pump inserts will not corrode
- Viton[®] Seals provide heat and chemical resistance
- Anodized aluminum pump reservoirs and plastic encapsulated pump bodies resist wet environments
- Two-speed operation reduces pump handle strokes 78% compared to single-speed pumps
- Pump handles lock for easy carrying

RC, P, V Series

Cylinder Capacity:

5-25 tons

Stroke:

2-6 inches

Maximum Operating Pressure:

10,000 psi



Use Enerpac **Extreme Environment Products** in wet

environments such as food processing, pulp and paper, mining, construction and applications in high temperature or in welding areas.



Multifluid Hand Pumps
MP-Series corrosion

resistant hand pumps for low pressure filling and high pressure testing applications,

suitable for a wide range of fluids.

Page:

77

▼ CYLINDER CHART



	Cylinder	Stroke	Model	Oil	Pressure	Collapsed	Extended	Outside	Weight			
(Capacity		Number *	Capacity	Rating	Height	Height	Diameter				
							Ü					
	<i>(</i> 1)	4. \		(* 2)			<i>a</i> >		, , , l			
	(ton)	(in)		(in³)	(psi)	(in)	(in)	(in)	(lbs)			
	5	3.0	RC-53NV	2.98	10.000	6.50	9.50	1.50	3.3			
<u> </u>		0.0	110 00111	2.00	10,000	0.00	0.00	1.00	0.0			
	10	2.0	RC-102NV	4.75	10,000	4.78	6.91	2.25	5.1			
	10	6.0	RC-106NV	13.70	10.000	9.75	15.88	2.25	9.8			
		0.0		. 0.7 0	. 5,500	0.70	. 5.00	0	5.0			
	25	6.0	RC-256NV	32.23	10,000	10.75	17.00	3.38	22.0			

▼ HAND PUMP CHART



Pump	Oil	Model	Pressure	Oil	Port	Piston	Weight
Type	Capacity	Number *	Rating	Displacement per Stroke	Dimension	Stroke	
	(in³)		(psi)	(in³)	(in)	(in)	(lbs)
Two	20	P-142ALSS	200/10,000	0.221 / 0.055	1/4"-18 NPTF	.50	4.5
Speed	55	P-392ALSS	200/10,000	0.687 / 0.151	3/8"-18 NPTF	1.00	9.0

▼ VALVE CHART



	* *************************************				
	Valve Type	Model	Pressure	Pressure	Weight
		Number *	Function	Rating	
				(psi)	(lbs)
	Manual Check Valve	V-66NV	Check	10,000	4.5
Ī	Pressure Relief Valve	V-152NV	+3% Repeatability	800-10,000	9.0

For cylinder details see pages 7-9; for pump details see pages 70-71; for valve details see pages 146-147.